# Troldtekt<sup>®</sup> tiles T24

U

RSON

A flexible acoustic ceiling that adds elegance to the room

**Troldtekt**®

By Kingspan

### Experience superior acoustics and distinctive design - with a removable ceiling

Choosing Troldtekt tiles T24 allows you to create a space with great acoustics and elegant patterns. You also get a suspended and fully removable ceiling, making it easy for you to inspect any installations above the acoustic ceiling.


Troldtekt tiles T24 is a supplement to Troldtekt's awardwinning design series. Unlike other products available in the design series, you can install the solution using a visible T24 profile system – no tools or screws required. This also makes it easy to remove the ceiling. The acoustic panels for the solution are 25 mm versions of the Troldtekt tile design solution.

Troldtekt tiles feature milled grooves in the surface, creating a pattern of rectangular fields on each panel. If you choose square acoustic panels, you can turn selected ones 90 degrees to break the pattern and create greater variation across the ceiling surface.


A half groove has been milled into each of the four sides of the acoustic panels. This means that you end up with an additional groove that fits the T24 profile when you install two panels next to one another. The profiles are raised into the ceiling, allowing you to achieve a virtually seamless look even with the visible T24 profiles.




### Troldtekt tiles T24 are available in four variants, allowing you to design your own acoustic ceiling.




Troldtekt® tiles 5, T24 25 x 593 x 593 mm



Troldtekt<sup>®</sup> tiles 5, T24 25 x 593 x 1193 mm



Troldtekt<sup>®</sup> tiles 8, T24 25 x 593 x 593 mm



Troldtekt<sup>®</sup> tiles 8, T24 25 x 593 x 1193 mm

## A ceiling with great flexibility

#### Easy to install and remove

In the suspended T24 profile system, you can install Troldtekt acoustic panels without the use of tools or screws. This means that you get a fully removable ceiling.

#### Choose your pattern

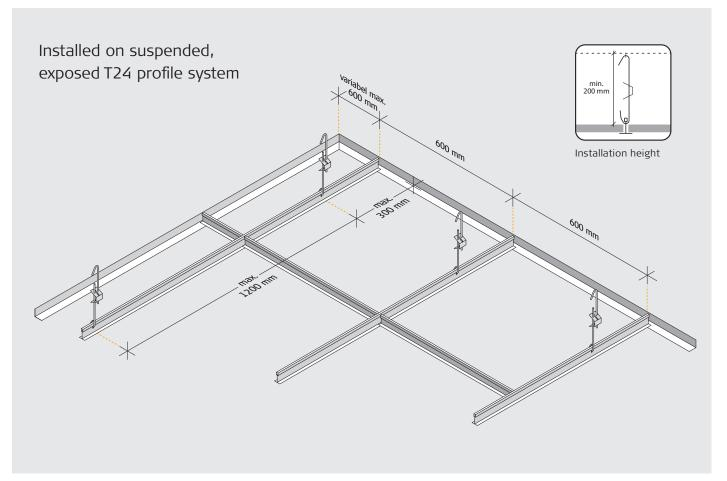
The choice is yours whether each acoustic panel for the solution should have four or seven milled grooves. A half groove has been milled into all four sides of the panel, so when you install two panels next to each other, a groove that fits the T24 profile will appear. If you turn selected panels the ceiling will get a more varied look.

#### Wide selection of colors

You can get the acoustic panels for Troldtekt tiles T24 in natural wood and painted in all standard colors. All variants are Cradle to Cradle Certified® at Gold level.

### Acoustic panels with a reduced carbon footprint

You can choose Troldtekt acoustic panels based on the cement type FUTURECEM™. Troldtekt based on FUTURECEM has a carbon footprint that is 26 and 38 per cent lower than those of Troldtekt acoustic panels based on grey and white cement, when measured throughout the product's entire life cycle.



#### T24 profile system

In the suspended T24 profile system, the Troldtekt acoustic panels are installed in visible main and cross tees without the use of tools or screws. This means that you get a fully removable ceiling.



This document reflects Troldtekt's knowledge of certifications, standards, and products at the time of publication.

No rights can be derived from this document. Changes, typesetting and printing errors reserved.

The most recent version can be found online by scanning the QR code.